

BF992

Silicon N-channel dual gate MOS-FET

Rev. 04 — 21 November 2007

Product data sheet

IMPORTANT NOTICE

Dear customer,

As from October 1st, 2006 Philips Semiconductors has a new trade name

- NXP Semiconductors, which will be used in future data sheets together with new contact details

In data sheets where the previous Philips references remain, please use the new links as shown below.

http://www.philips.semiconductors.com use http://www.nxp.com

http://www.semiconductors.philips.com use http://www.nxp.com (Internet)

sales.addresses@www.semiconductors.philips.com use salesaddresses@nxp.com (email)

The copyright notice at the bottom of each page (or elsewhere in the document, depending on the version)

- © Koninklijke Philips Electronics N.V. (year). All rights reserved is replaced with:
- © NXP B.V. (year). All rights reserved. -

If you have any questions related to the data sheet, please contact our nearest sales office via e-mail or phone (details via salesaddresses@nxp.com). Thank you for your cooperation and understanding,

NXP Semiconductors



BF992

APPLICATIONS

 VHF applications such as VHF television tuners and FM tuners with 12 V supply voltage. The device is also suitable for use in professional communications equipment.

DESCRIPTION

Depletion type field-effect transistor in a plastic micro-miniature SOT143B package with source and substrate interconnected.

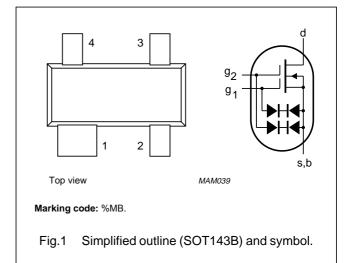
The transistor is protected against excessive input voltage surges by integrated back-to-back diodes between gates and source.

CAUTION

The device is supplied in an antistatic package. The gate-source input must be protected against static discharge during transport or handling.

PINNING

| PIN | SYMBOL | DESCRIPTION |
|-----|-----------------------|-------------|
| 1 | s, b | source |
| 2 | d | drain |
| 3 | g ₂ | gate 2 |
| 4 | 9 1 | gate 1 |



QUICK REFERENCE DATA

| SYMBOL | PARAMETER | CONDITIONS | TYP. | MAX. | UNIT |
|--------------------|--------------------------------|---|------|------|------|
| V _{DS} | drain-source voltage (DC) | | _ | 20 | V |
| I _D | drain current (DC) | | _ | 40 | mA |
| P _{tot} | total power dissipation | T _{amb} = 60 °C | _ | 200 | mW |
| Y _{fs} | forward transfer admittance | $f = 1 \text{ kHz}; I_D = 15 \text{ mA}; V_{DS} = 10 \text{ V}; V_{G2-S} = 4 \text{ V}$ | 25 | _ | mS |
| C _{ig1-s} | input capacitance at gate 1 | $f = 1 \text{ MHz}; I_D = 15 \text{ mA}; V_{DS} = 10 \text{ V}; V_{G2-S} = 4 \text{ V}$ | 4 | _ | pF |
| C _{rs} | reverse transfer capacitance | $f = 1 \text{ MHz}; I_D = 15 \text{ mA}; V_{DS} = 10 \text{ V}; V_{G2-S} = 4 \text{ V}$ | 30 | _ | fF |
| F | noise figure | $G_S = 2 \text{ mS}; I_D = 15 \text{ mA}; V_{DS} = 10 \text{ V}; V_{G2-S} = 4 \text{ V}; f = 200 \text{ MHz}$ | 1.2 | _ | dB |
| T _j | operating junction temperature | | _ | 150 | °C |

NXP Semiconductors Product specification

Silicon N-channel dual gate MOS-FET

BF992

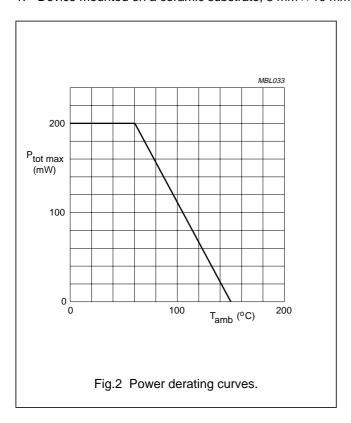
LIMITING VALUES

In accordance with the Absolute Maximum Rating System (IEC 134).

| SYMBOL | PARAMETER | CONDITIONS | MIN. | MAX. | UNIT |
|------------------|--------------------------------|---|------|------|------|
| V _{DS} | drain-source voltage | | _ | 20 | V |
| I _D | drain current | | _ | 40 | mA |
| I _{G1} | gate 1 current | | _ | ±10 | mA |
| I _{G2} | gate 2 current | | _ | ±10 | mA |
| P _{tot} | total power dissipation | T _{amb} ≤ 60 °C; see Fig.2; note 1 | _ | 200 | mW |
| T _{stg} | storage temperature | | -65 | +150 | °C |
| Tj | operating junction temperature | | _ | 150 | °C |

Note

1. Device mounted on a ceramic substrate, 8 mm \times 10 mm \times 0.7 mm.



NXP Semiconductors Product specification

Silicon N-channel dual gate MOS-FET

BF992

THERMAL CHARACTERISTICS

| SYMBOL | PARAMETER | CONDITIONS | VALUE | UNIT |
|---------------------|---|------------|-------|------|
| R _{th j-a} | thermal resistance from junction to ambient in free air | note 1 | 460 | K/W |

Note

1. Device mounted on a ceramic substrate, 8 mm \times 10 mm \times 0.7 mm.

STATIC CHARACTERISTICS

 $T_i = 25$ °C unless otherwise specified.

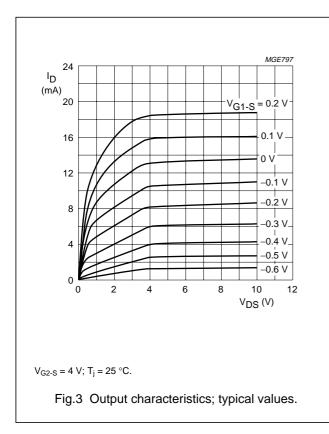
| SYMBOL | PARAMETER | CONDITIONS | MIN. | MAX. | UNIT |
|-------------------------|---------------------------------|---|------|------|------|
| ±V _{(BR)G1-SS} | gate 1-source breakdown voltage | $V_{G2-S} = V_{DS} = 0$; $I_{G1-SS} = \pm 10 \text{ mA}$ | 8 | 20 | V |
| ±V _{(BR)G2-SS} | gate 2-source breakdown voltage | $V_{G1-S} = V_{DS} = 0$; $I_{G2-SS} = \pm 10 \text{ mA}$ | 8 | 20 | V |
| -V _{(P)G1-S} | gate 1-source cut-off voltage | $V_{G2-S} = 4 \text{ V}; V_{DS} = 10 \text{ V}; I_D = 20 \mu\text{A}$ | 0.2 | 1.3 | V |
| -V _{(P)G2-S} | gate 2-source cut-off voltage | $V_{G1-S} = 0$; $V_{DS} = 10 \text{ V}$; $I_D = 20 \mu\text{A}$ | 0.2 | 1.1 | V |
| ±I _{G1-SS} | gate 1 cut-off current | $V_{G2-S} = V_{DS} = 0; V_{G1-S} = \pm 7 \text{ V}$ | _ | 25 | nA |
| ±I _{G2-SS} | gate 2 cut-off current | $V_{G1-S} = V_{DS} = 0; V_{G2-S} = \pm 7 \text{ V}$ | _ | 25 | nA |

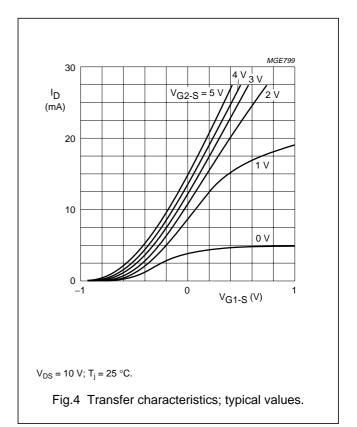
DYNAMIC CHARACTERISTICS

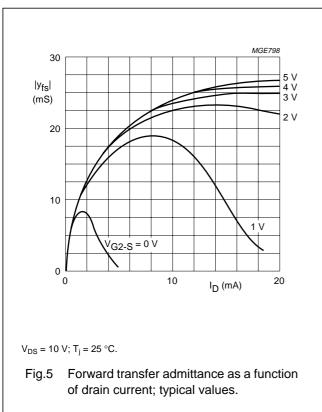
Common source; T_{amb} = 25 °C; V_{DS} = 10 V; V_{G2-S} = 4 V; I_D = 15 mA; unless otherwise specified.

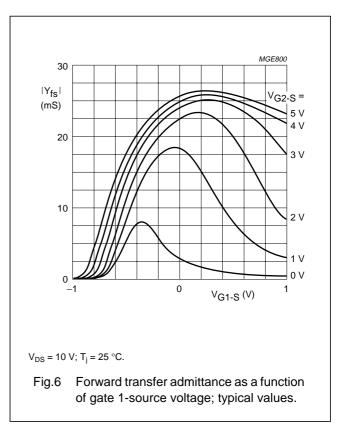
| SYMBOL | PARAMETER | CONDITIONS | MIN. | TYP. | MAX. | UNIT |
|--------------------|------------------------------|------------------------------------|------|------|------|------|
| y _{fs} | forward transfer admittance | | 20 | 25 | _ | mS |
| C _{ig1-s} | input capacitance at gate 1 | f = 1 MHz | _ | 4 | _ | pF |
| C _{ig2-s} | input capacitance at gate 2 | f = 1 MHz | _ | 1.7 | _ | pF |
| Cos | output capacitance | f = 1 MHz | _ | 2 | _ | pF |
| C _{rs} | reverse transfer capacitance | f = 1 MHz | _ | 30 | 40 | fF |
| F | noise figure | f = 200 MHz; G _S = 2 mS | _ | 1.2 | _ | dB |

BF992

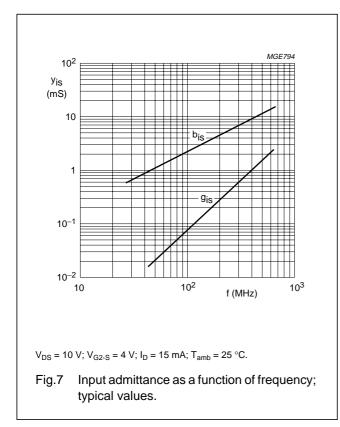


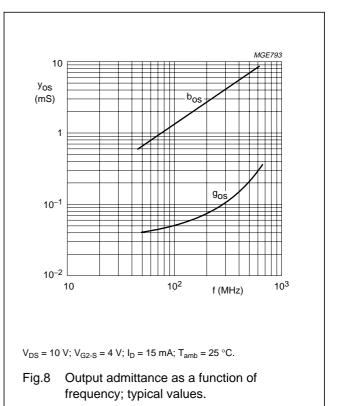


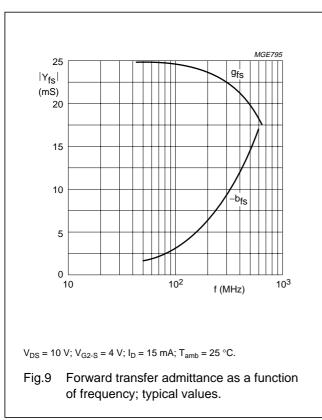


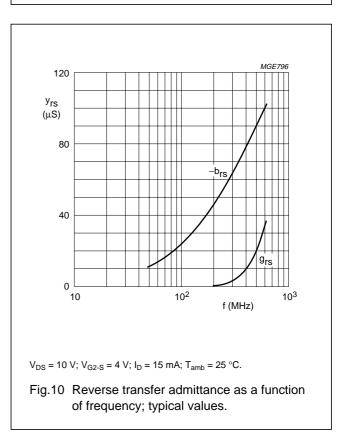


BF992







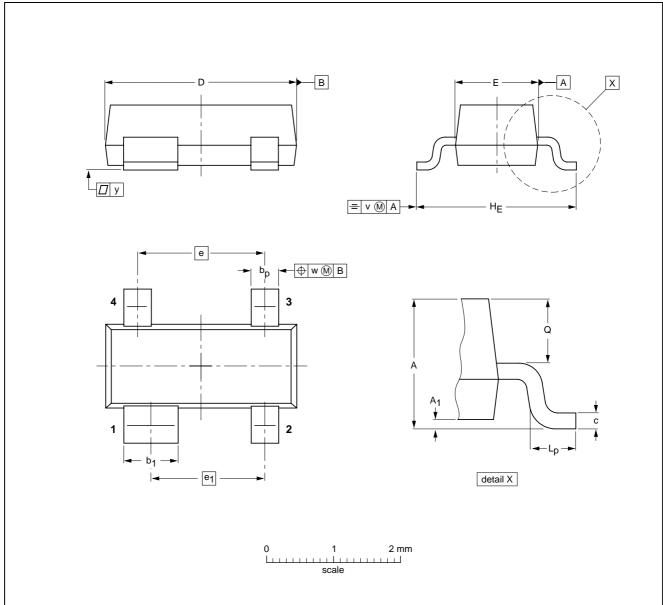


BF992

PACKAGE OUTLINE

Plastic surface mounted package; 4 leads

SOT143B



DIMENSIONS (mm are the original dimensions)

| UNIT | A | A ₁ max | bp | b ₁ | С | D | E | e | e ₁ | HE | L _p | Q | v | w | у |
|------|------------|-----------------------|--------------|----------------|--------------|------------|------------|-----|----------------|------------|----------------|--------------|-----|-----|-----|
| mm | 1.1 0.9 | 0.1 | 0.48 0.38 | 0.88 0.78 | 0.15 0.09 | 3.0 2.8 | 1.4 1.2 | 1.9 | 1.7 | 2.5 2.1 | 0.45 0.15 | 0.55 0.45 | 0.2 | 0.1 | 0.1 |

| OUTLINE | | REFER | ENCES | EUROPEAN | ISSUE DATE |
|---------|-----|-------|-------|------------|------------|
| VERSION | IEC | JEDEC | EIAJ | PROJECTION | ISSUE DATE |
| SOT143B | | | | | 97-02-28 |

NXP Semiconductors

BF992

Silicon N-channel dual gate MOS-FET

Legal information

Data sheet status

| Document status[1][2] | Product status[3] | Definition |
|--------------------------------|-------------------|---|
| Objective [short] data sheet | Development | This document contains data from the objective specification for product development. |
| Preliminary [short] data sheet | Qualification | This document contains data from the preliminary specification. |
| Product [short] data sheet | Production | This document contains the product specification. |

- [1] Please consult the most recently issued document before initiating or completing a design.
- [2] The term 'short data sheet' is explained in section "Definitions"
- [3] The product status of device(s) described in this document may have changed since this document was published and may differ in case of multiple devices. The latest product status information is available on the Internet at URL http://www.nxp.com.

Definitions

Draft — The document is a draft version only. The content is still under internal review and subject to formal approval, which may result in modifications or additions. NXP Semiconductors does not give any representations or warranties as to the accuracy or completeness of information included herein and shall have no liability for the consequences of use of such information.

Short data sheet — A short data sheet is an extract from a full data sheet with the same product type number(s) and title. A short data sheet is intended for quick reference only and should not be relied upon to contain detailed and full information. For detailed and full information see the relevant full data sheet, which is available on request via the local NXP Semiconductors sales office. In case of any inconsistency or conflict with the short data sheet, the full data sheet shall prevail.

Disclaimers

General — Information in this document is believed to be accurate and reliable. However, NXP Semiconductors does not give any representations or warranties, expressed or implied, as to the accuracy or completeness of such information and shall have no liability for the consequences of use of such information.

Right to make changes — NXP Semiconductors reserves the right to make changes to information published in this document, including without limitation specifications and product descriptions, at any time and without notice. This document supersedes and replaces all information supplied prior to the publication hereof.

Suitability for use — NXP Semiconductors products are not designed, authorized or warranted to be suitable for use in medical, military, aircraft, space or life support equipment, nor in applications where failure or

malfunction of an NXP Semiconductors product can reasonably be expected to result in personal injury, death or severe property or environmental damage. NXP Semiconductors accepts no liability for inclusion and/or use of NXP Semiconductors products in such equipment or applications and therefore such inclusion and/or use is at the customer's own risk.

Applications — Applications that are described herein for any of these products are for illustrative purposes only. NXP Semiconductors makes no representation or warranty that such applications will be suitable for the specified use without further testing or modification.

Limiting values — Stress above one or more limiting values (as defined in the Absolute Maximum Ratings System of IEC 60134) may cause permanent damage to the device. Limiting values are stress ratings only and operation of the device at these or any other conditions above those given in the Characteristics sections of this document is not implied. Exposure to limiting values for extended periods may affect device reliability.

Terms and conditions of sale — NXP Semiconductors products are sold subject to the general terms and conditions of commercial sale, as published at http://www.nxp.com/profile/terms, including those pertaining to warranty, intellectual property rights infringement and limitation of liability, unless explicitly otherwise agreed to in writing by NXP Semiconductors. In case of any inconsistency or conflict between information in this document and such terms and conditions, the latter will prevail.

No offer to sell or license — Nothing in this document may be interpreted or construed as an offer to sell products that is open for acceptance or the grant, conveyance or implication of any license under any copyrights, patents or other industrial or intellectual property rights.

Trademarks

Notice: All referenced brands, product names, service names and trademarks are the property of their respective owners.

Contact information

For additional information, please visit: http://www.nxp.com

For sales office addresses, send an email to: salesaddresses@nxp.com

NXP Semiconductors BF992

Silicon N-channel dual gate MOS-FET

Revision history

Revision history

| Document ID | Release date | Data sheet status | Change notice | Supersedes |
|-----------------------------|--------------------------------|----------------------------|---------------|------------|
| BF992_N_4 | 20071121 | Product data sheet | - | BF992_3 |
| Modifications: | Fig. 1 on pa | age 2; Figure note changed | | |
| BF992_3 (9397 750 06013) | 19990811 | Product specification | - | BF992_2 |
| BF992_2 | 19960730 | Product specification | - | BF992_SF_1 |
| BF992_SF_1 | - | - | - | - |

Please be aware that important notices concerning this document and the product(s) described herein, have been included in section 'Legal information'.



© NXP B.V. 2007.

All rights reserved.

For more information, please visit: http://www.nxp.com For sales office addresses, please send an email to: salesaddresses@nxp.com

Mouser Electronics

Authorized Distributor

Click to View Pricing, Inventory, Delivery & Lifecycle Information:

NXP:

BF992,215