# **SVC230**

# Varactor Diode Monolithic dual Varactor Diode for FM Tuning 16V, 50nA, CR=1.65, Q=100, CP



- Twin type varactor diode having an excellent large input characteristic, for use in FM electronic tuning applications
- Small CP package permits SVC230 applied sets to be compact and slim
- Possible to be shipped in tape reel packaging, which facilitates automatic insertion
- High Q

## **Specifications**

#### Absolute Maximum Ratings at Ta=25°C

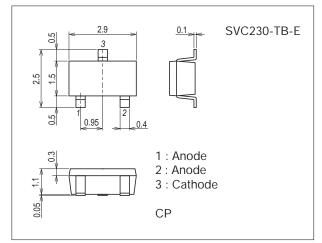
Parameter	Symbol	Conditions	Ratings	Unit
Reverse Voltage	VR		16	V
Junction Temperature	Tj		125	°C
Storage Temperature	Tstg		-55 to +125	°C

Stresses exceeding Maximum Ratings may damage the device. Maximum Ratings are stress ratings only. Functional operation above the Recommended Operating Conditions is not implied. Extended exposure to stresses above the Recommended Operating Conditions may affect device reliability.

#### Package Dimensions

#### unit : mm (typ)

#### 7013A-006



#### Product & Package Information

- Package
- JEITA, JEDEC : SC-59, TO-236, SOT-23, TO-236AB

: CP

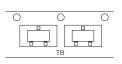
• Minimum Packing Quantity : 3,000 pcs./reel

#### Packing Type: TB

#### Marking

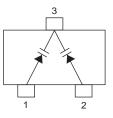
**ON Semiconductor®** 

http://onsemi.com





#### **Electrical Connection**



# Electrical Characteristics at Ta=25°C

Parameter	Symbol	Conditions	Ratings			Unit
Faiametei		Conditions	min	typ	max	Unit
Breakdown Voltage	V(BR)R	I <sub>R</sub> =10μA	16			V
Reverse Current	IR	V <sub>R</sub> =10V			50	nA
Interterminal Capacitance *1	C2V	V <sub>R</sub> =2.0V, f=1MHz	44.0		46.5	pF
	C8V	V <sub>R</sub> =8.0V, f=1MHz	25.1		28.2	pF
Quality Factor	Q	VR=3.0V, f=100MHz	100			
Capacitance Ratio	CR	C2.0V / C8.0V	1.65		1.75	
Matching Tolerance *2	ΔCm	V <sub>R</sub> =2.0V, f=1MHz, (Cmax×Cmin) / Cmin×100			3	%

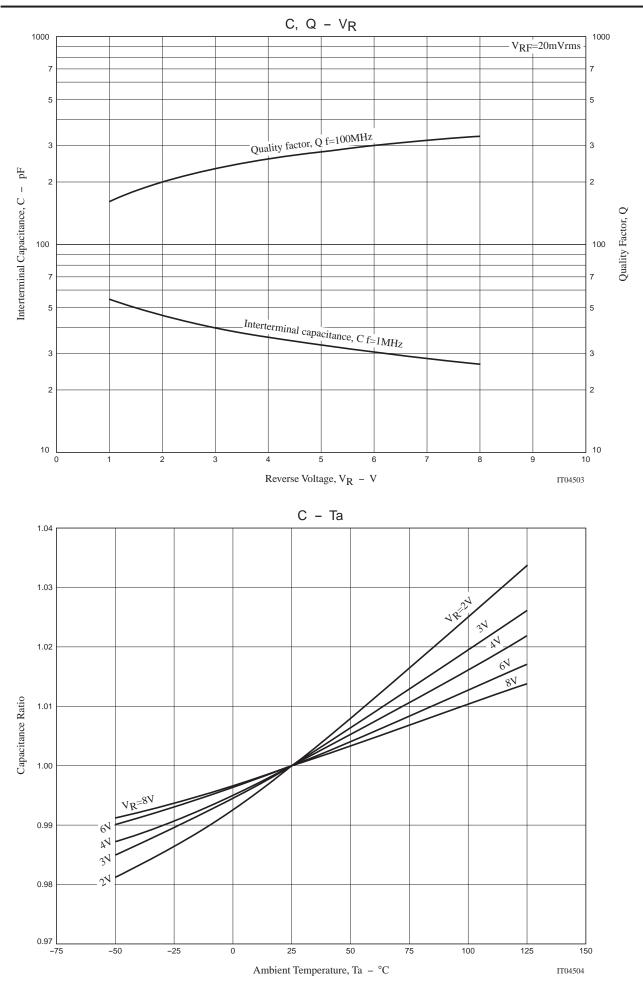
Note) \*1 : Capacitance value of one diode

\*2 : Matching Tolerance is valid for the devices in one taping reel.

# Ordering Information

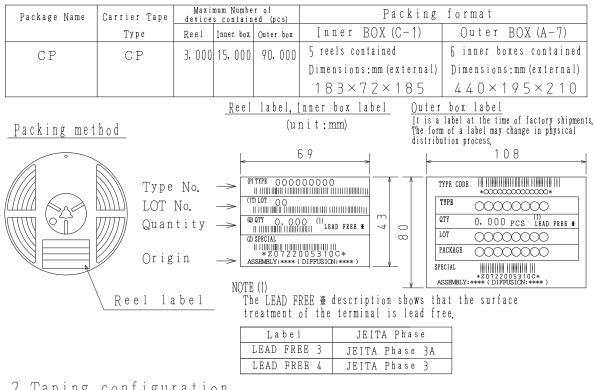
Device	Package	Shipping	memo
SVC230-TB-E	VC230-ТВ-Е СР		Pb Free

### SVC230

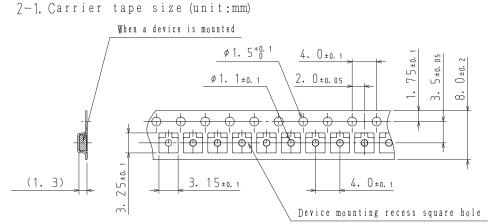


#### **Taping Specification** SVC230-TB-E

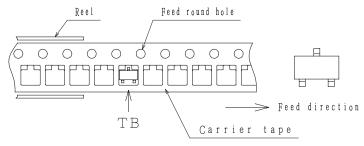
1. Packing Format



# 7. Taping configuration

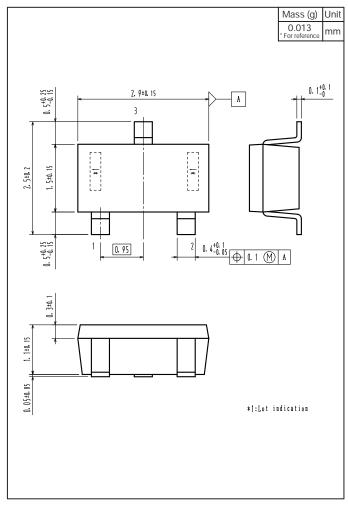


2-2. Device placement direction

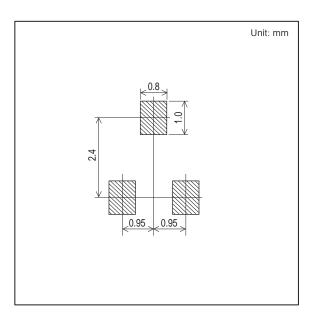


Those with one electrode terminal on the feed hole side ..... TB

# Outline Drawing SVC230-TB-E



# Land Pattern Example



**SVC230** 

ON Semiconductor and the ON logo are registered trademarks of Semiconductor Components Industries, LLC (SCILLC). SCILLC owns the rights to a number of patents, trademarks, copyrights, trade secrets, and other intellectual property. A listing of SCILLC's product/patent coverage may be accessed at www.onsemi.com/site/pdf/Patent-Marking.pdf. SCILLC reserves the right to make changes without further notice to any products herein. SCILLC makes no warranty, representation or guarantee regarding the suitability of its products for any particular purpose, nor does SCILLC assume any liability arising out of the application or use of any product or circuit, and specifically disclaims any and all liability, including without limitation special, consequential or incidental damages. "Typical" parameters which may be provided in SCILLC data sheets and/or specifications can and do vary in different applications and actual performance may vary over time. All operating parameters, including "Typical" must be validated for each customer application by customer's technical experts. SCILLC does not convey any license under its patent rights nor the rights of others. SCILLC products are not designed, intended, or authorized for use as components in systems intended for surgical implant into the body, or other applications intended to support or use SCILLC product could create a situation where personal injury or death may occur. Should Buyer purchase or use SCILLC products for any such unintended or unauthorized application, Buyer shall indemnify and hold SCILLC and its officers, employees, subsidiaries, affiliates, and distributors harmless against all claims, costs, damages, and expenses, and reasonable attorney fees arising out of, directly or indirectly, any claim of personal injury or death associated with such unintended or unauthorized use, even if such claim alleges that SCILLC was negligent regarding the design or manufacture of the part. SCILLC is an Equal Opportunity/Affirmative Action Employer. This literature is subjec

# **Mouser Electronics**

Authorized Distributor

Click to View Pricing, Inventory, Delivery & Lifecycle Information:

ON Semiconductor: <u>SVC230-TB-E</u>